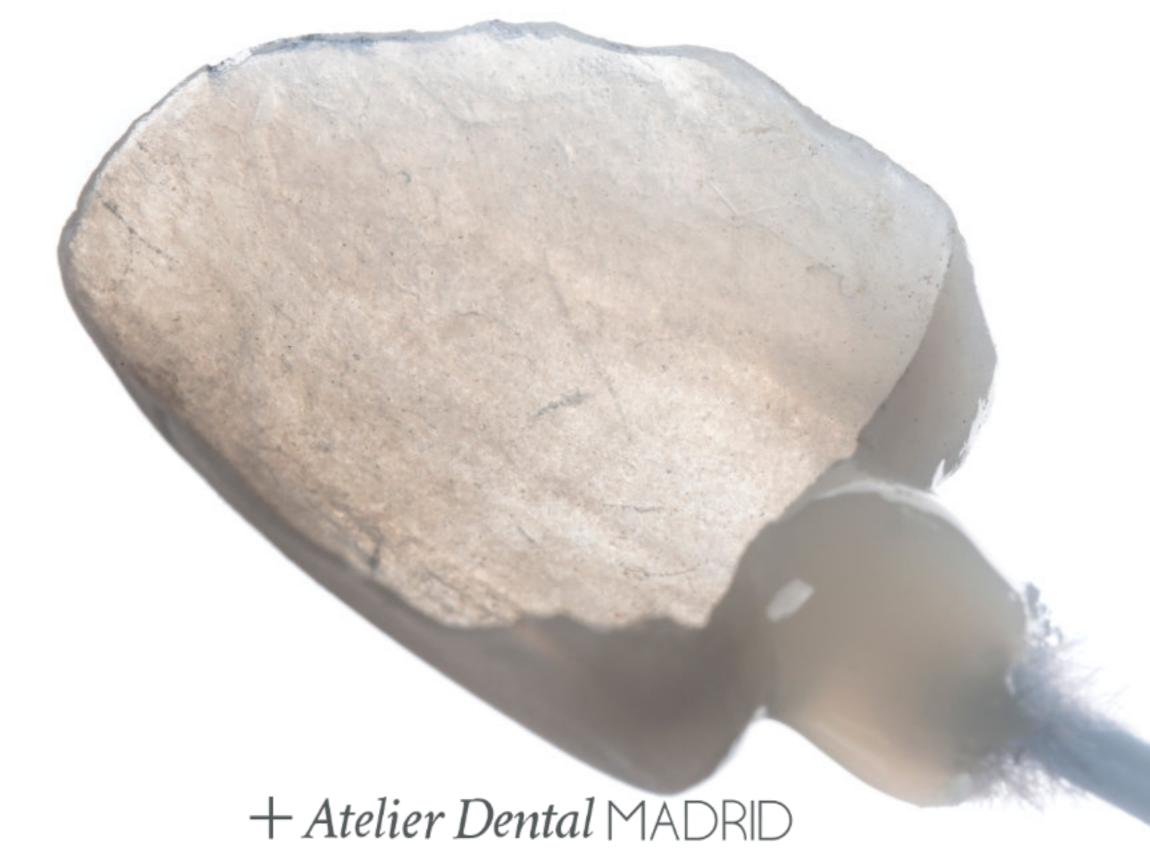
Minimally Invasive Restorative Dentistry Didactic & Hands-on



-Introduction

+ The 'Minimally Invasive Restorative Dentistry' course **consists of 3.5 days** of in-person training in which a comprehensive but concise didactic program will be imparted and complemented with a variety of hands-on exercises.

-- Course Objectives

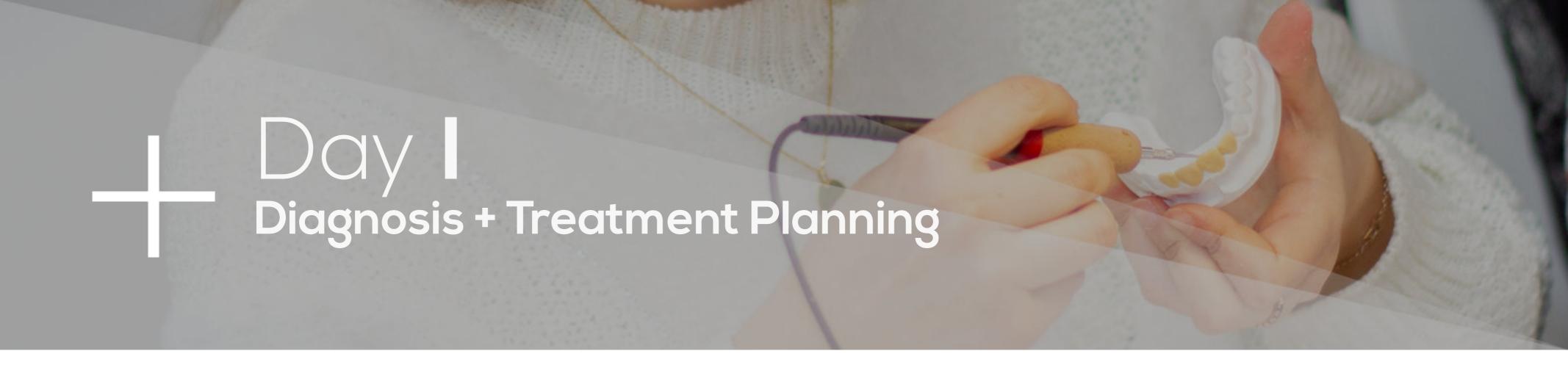
- + Review fundamental and advanced concepts in minimally invasive oral rehabilitation.
- → Update concepts and protocols in adhesive and minimally invasive dentistry to optimize planning and execution of rehabilitations for patients with posterior bite collapse.
- + Be familiar with different adhesive restorations and materials: onlays, inlays and prep-less veneers, preparation and cementation protocols involving laboratory production, importance of dental photography and color communication to the technician, and much more...

-Course Schedule

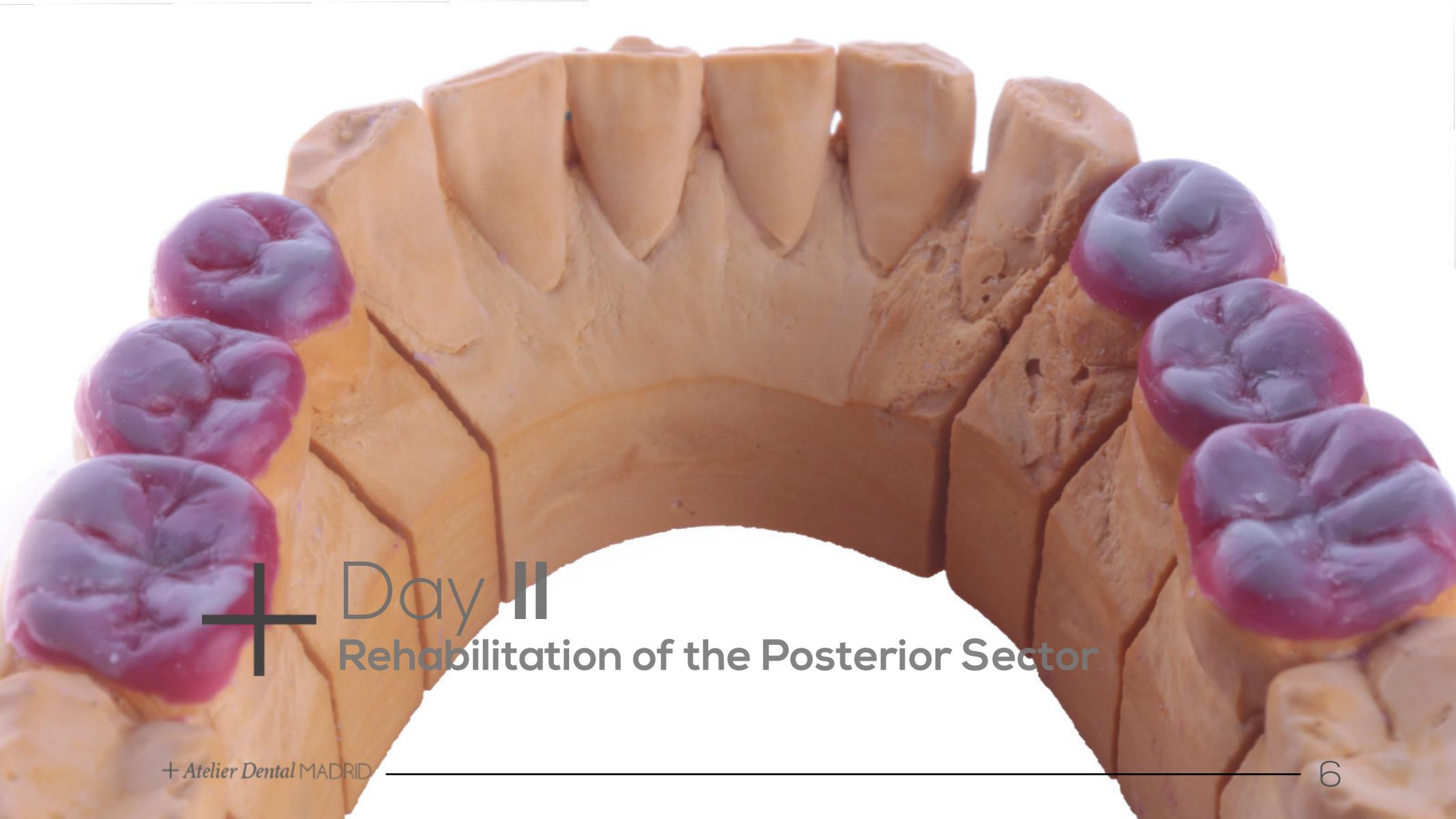
- + Diagnosis + Treatment Planning May 21, (2025). From 09:30 to 17:30
- + Rehabilitation of the Posterior Sector May 22, (2025). From 09:30 to 17:30
- + Rehabilitation of the Anterior Sector May 23, (2025). From 09:30 to 17:30
- + Applied Interdisciplinary Treatment May 24, (2025). From 10:00 to 14:00



Diagnosis + Treatment Planning

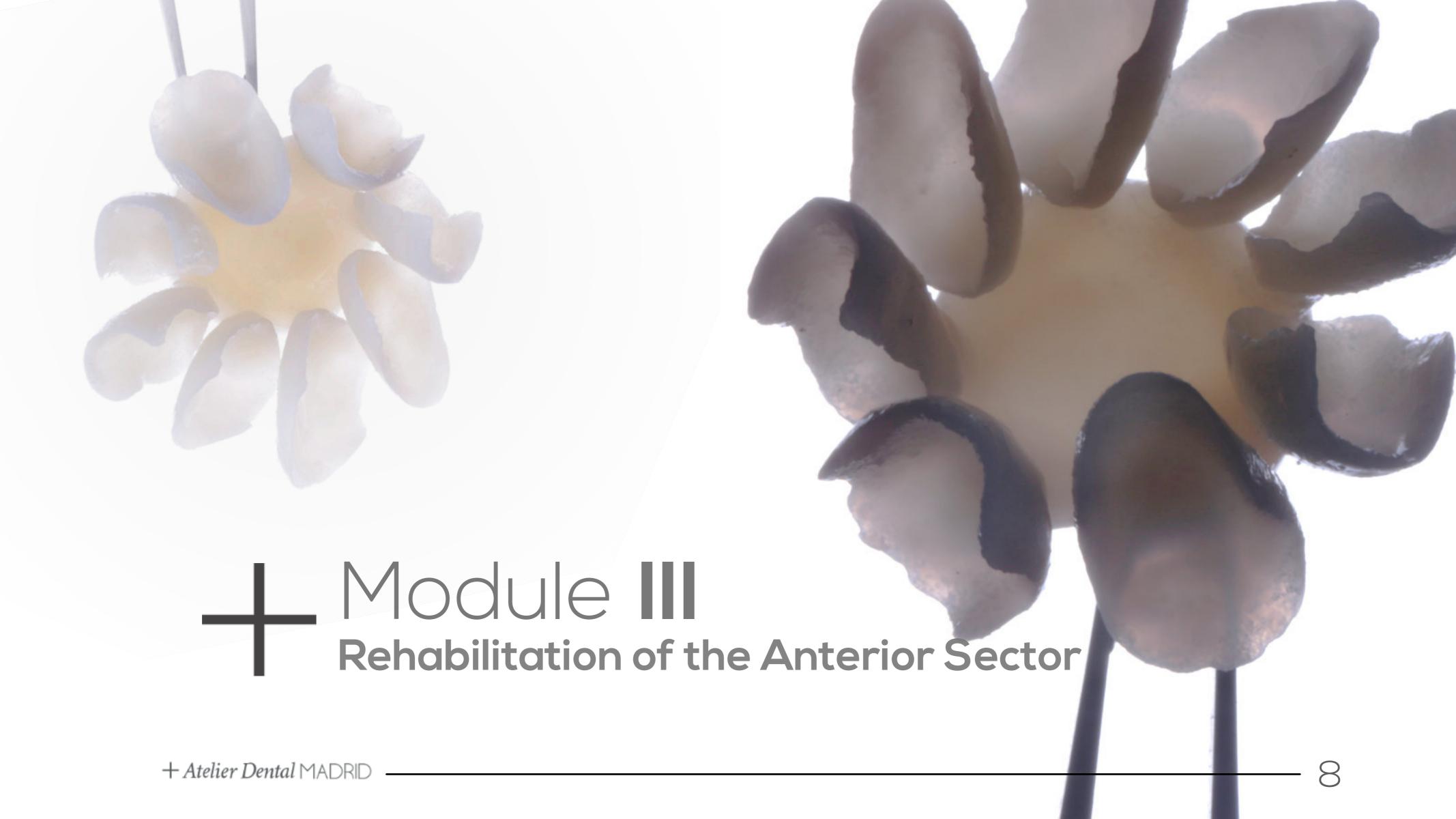


- Rehabilitation of the patient with dental wear: Importance of diagnosis and etiology
- Posterior bite collapse: Causes and consequences
- Complex treatment planning concepts: Management of the vertical dimension



Module II Rehabilitation of the Posterior Sector

- + Oral rehabilitation with a minimally invasive approach
- + Fundamental concepts in adhesive dentistry
- → Update on restorative materials
- → Dental preparation: Contemporary concepts + Hands On
- + Palatal veneers



Module III Rehabilitation of the Anterior Sector

- → When to indicate prep, no-prep & prep-less veneers?
- + Fabricating no-prep veneers
- Preparation for veneers in different clinical situations + Hands On



Day IV Applied Interdisciplinary Treatment

- Digital workflows in minimally invasive dentistry
- Rehabilitation of the periodontal patient: perio-ortho-pros approach
- + Complex interdisciplinary therapy
- + Esthetic crown lengthening in one or two phases: When and why?
- + Final remarks





Atelier Dental MADRID

education@atelierdentalmadrid.com C/Blanca de Navarra 10, Madrid

atelierdentalmadrid.com

+ 34 91 308 66 96